48V Input - 3.3VDC - 30A Output




GAQW3V330

## GAQW3V330 - 1/8 Brick Aquarius Series

- Industry standard pinout and footprint
- No heat sink required
- High efficiency: 91% at 3.3V, 30A
   91% at 3.3V, 15A
- Very low common-mode noise for a commercial DC/DC converter
- Two-stage input filter
- · Constant switching frequency
- · Remote sense
- Single board design
- · Very low parts count

## **Typical Characteristics**

- Output setpoint accuracy: ± 1%
- Load regulation: ± 0.2%
- Line regulation: ± 0.2%
- Regulation over line, load, and temperature: ± 2%
- Low output ripple
- Output trim



### **Control Functions**

- Uses patented power supply control and architecture
- Microprocessor controlled
- Primary-side enable, choice of logic

### **Protection Features**

- Over temperature protection
- Over voltage protection
- Over current protection
- Over/Under input voltage protection

# **Ordering Information**

Standard Model	Input	Output	Max	
Number	Voltage	Voltage	Current	
GAQW3V330*	48V	3.3V	30A	

#### \* Options:

**P** = Positive Logic Version; High = On

E = 0.18" Pins (± .01")

M = 0.145" Pins (± .01")

S = 0.12" Pins (± .01")

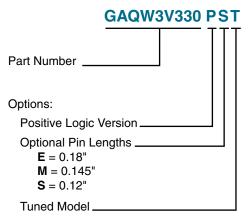
T = Tuned model\*\*

## \*\* T (Tuned Model) Option

Designed for higher di/dt and  $\Delta I$  applications, the transient response has been modified to take advantage of the capacitance on the customer's PCB. This unit requires a minimum load capacitance of  $5600\mu F$  with an impedance magnitude of less than  $0.005\Omega$  at 15kHz. It offers a minmum 3X improvement in the peak response compared to a standard unit.

## **Example Part Number:**

(All options)



#### ISO 9001 CERTIFIED ORGANISATION



Certified to ISO 9001:2000



48V Input – 3.3VDC – 30A Output

GAQW3V330

## **Input Specifications**

Parameter	Min	Typical	Max	Units
Operating Input Voltage	36	48	75	V <sub>DC</sub>
Input Current			3.5	Α
Input Capacitance		3		μF
Input Hysteresis, Low Line		2		V <sub>DC</sub>

 $V_{IN}$  = 48 $V_{DC}$ ,  $T_A$ @25° C, 300 LFM Airflow,  $V_{OUT}$  = 3.3 $V_{DC}$ ,  $I_{OUT}$  = Full load unless otherwise noted. Available output power depends on ambient temperature and good thermal management. (See application graphs for limits.)

## **Output Specifications**

Parameter	Min	Typical	Max	Units
Regulation Over Line, Load & Temperature	3.234	3.3	3.366	V
Voltage Ripple			20	mV <sub>RMS</sub>
Voltage Ripple, 20MHz BW			60	mV <sub>P-P</sub>
Current Range	0		30	А
Current Limit Inception	30.9		42	А
Short Circuit Current, Peak <sup>1</sup>			45	А
Output Transient Response, 50% to 75% Load Change, 1A/µsec <sup>2</sup>			16	%V <sub>OUT</sub>
Settling Time to ± 1%			200	μS
Turn-on Time to 98% Vnom			25	ms
Output Overshoot at Turn-on		0		%V <sub>OUT</sub>
Trim Range	70		110	%V <sub>OUT</sub>
Over Voltage Protection, Latching		130		%V <sub>OUT</sub>

<sup>1.</sup> During short circuit, converter will shut down and attempt to restart once per second. The average current during this condition will be very low and the device can be safely left in this condition continuously.

<sup>2.</sup> Limited by output energy storage. For improved performance see Tuned (T) model information.

**48V Input – 3.3VDC – 30A Output** 



GAQW3V330

# **Isolation Specifications**

Parameter	Min	Typical	Max	Units
Isolation Test Voltage, Input/Output (Basic)	2250			V <sub>DC</sub>
Isolation Resistance	10			ΜΩ

### **Features**

Parameter	Min	Typical	Max	Units
Over Temperature Protection, Thermal Sensor, Latching <sup>3</sup>			110	°C
Switching Frequency, Fixed		250		kHz

<sup>3.</sup> PCB less than 130° C.

# **General Specifications**

Operating Temperature	-40° C to + 100° C		
Storge Temperature	-55° C + 125° C		
Relative Humidity	10% to 95% RH, Non-condensing		
Vibration	2 to 9 Hz, 3mm disp., 9 to 200 Hz, 1g		
Material Flammability	UL V-0		
Weight	27 grams		
MTBF Telcordia (Bellcore)	2.2 million hours		

# **Approvals and Standards**

UL and c-UL Recognized Component, TUV\*\*, UL60950, CSA 22.2 No. 950, IEC/EN 60950

## **EMC Characteristics:**

Designed to meet emission and immunity requirements per EN55022, CISPR 22, Class B, and CISPR 24.

<sup>\*\*</sup> An external fuse shall be used to comply with the requirements.



48V Input - 3.3VDC - 30A Output

GAQW3V330

## **Application Notes**

# **CoolConverter**<sup>™</sup>

#### Bel Power's Proprietary CoolConverter™

- Patented single-stage power conversion architecture, control and magnetic design allow unprecedented power density and efficiency in an isolated power supply.
- An advanced microcontroller reduces parts count while adding features, performance and flexibility in the design.
- Low common-mode noise results from lower capacitance in the transformer from balanced winding design.

### **Protection and Control**

### **Valid Input Voltage Range**

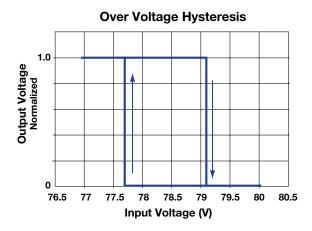
The converter measures the input voltage and will not allow operation outside of the input voltage specification. As shown by the graphs, hysteresis is added to both the high and low voltage to prevent the converter from turning on and off repeatedly when the voltage is held near either voltage extreme. At low line, this assures the maximum input current is not exceeded; at high line, this assures the semiconductor devices in the converter are not damaged by excessive voltage stress.

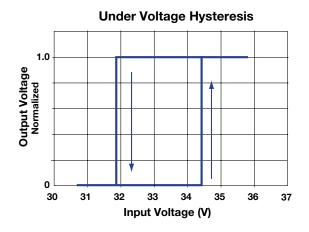
## **ON/OFF Logic Option**

The ON/OFF control logic can be either Negative (standard) or Positive to enable the converter. For Negative logic, the ON/OFF pin is brought to below 1.0V with respect to the –INPUT pin to enable the converter. The pull-down must be able to sink 100 $\mu$ A. For Positive logic, the ON/OFF pin is brought to greater than 4.0V with respect to the –INPUT pin and be limited to less than 10V. To request the Positive logic version, add the suffix (P) to the standard part number. The ON/OFF pin has a built-in pull-up resistor of approximately 100k $\Omega$  to +5V.

### **Output Over Voltage Protection**

The output voltage is constantly monitored by the microprocessor with a redundant secondary-side measurement circuit that both shuts down the duty cycle and triggers the microprocessor to shut down. If the output voltage exceeds the over voltage specification, the microprocessor will latch the converter off. To turn the converter on required either cycling the ON/OFF pin or power to the converter. This advanced feature prevents the converter from damaging the load if there is a converter failure or application error. If non-latching is required, consult factory.





48V Input - 3.3VDC - 30A Output



GAQW3V330

## **CoolConverter**<sup>™</sup>

### **Protection and Control**

#### **Thermal Shutdown**

The printed circuit board temperature is measured using a semiconductor sensor. If the maximum rated temperature is exceeded, the converter is latched off. To re-enable the converter requires cycling the ON/OFF pin or power to the converter. If non-latching is required, consult factory.

#### **Control Options**

As the behavior of the circuit is determined by firmware in the microcontroller, specific requirements, such as:

- non-latching thermal protection
- · custom valid input voltage range
- controlled delay from initiating an ON/OFF signal for power sequencing

can be accomplished with no change to hardware. The standard behavior was chosen based on system design experience, but customers may have their own requirements. Please contact Bel Power for any special needs.

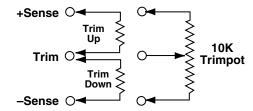
#### **Remote Sense**

The output voltage is regulated at the point where the sense pins connect to the power output pins. Total sense compensation should not exceed 0.4V or 10% of Vout, whichever is greater.

### Safety

An external input fuse must always be used to meet these safety requirements.

#### **External Output Trimming**

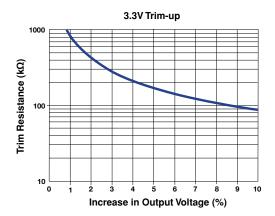


#### Trim

To trim the output voltage higher, connect the required trim resistor from the Trim pin to the +Sense pin. To trim the output voltage lower, connect the required trim resistor from the Trim pin to the -Sense pin. The Trim-down equation applies to all voltages.

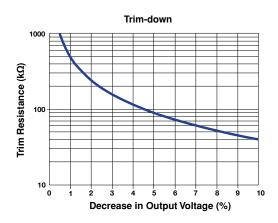
#### Trim-up

$$R_{\text{TRIM-UP}} \quad = \; \left\{ \begin{array}{cc} \underline{-3.3\; (100 + \Delta\%)} \\ 1.225 \Delta\% \end{array} \right. - \\ \begin{array}{cc} \underline{-(100 + 2\Delta\%)} \\ \Delta\% \end{array} \right\} 5.11 k \Omega$$



#### Trim-down

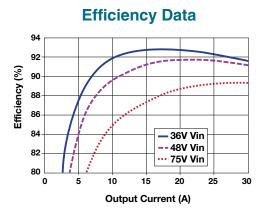
$$R_{TRIM-DOWN} = \left\{ \frac{100}{\Delta\%} - 2 \right\} 5.11k\Omega$$

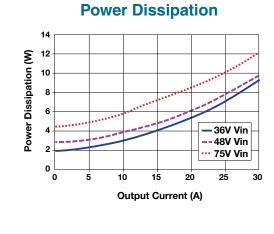


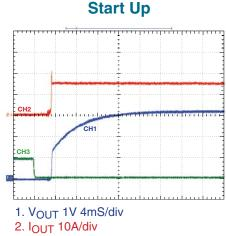


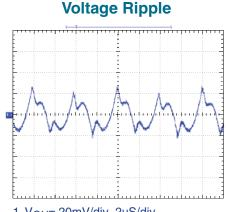
48V Input - 3.3VDC - 30A Output

GAQW3V330





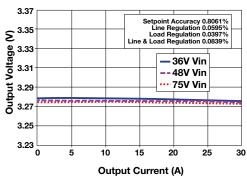




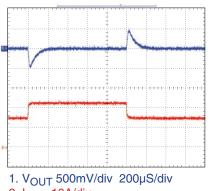








## **Transient Response**



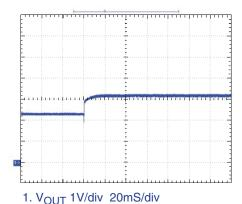
2. IOUT 10A/div

48V Input - 3.3VDC - 30A Output

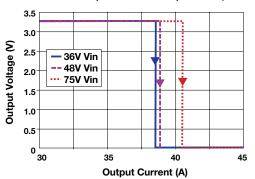


GAQW3V330

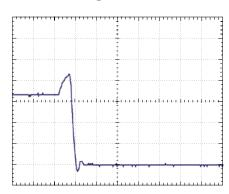
### **Back Bias**



**Over Current Protection** Note: Over current protection is blip-mode (aka hiccup).

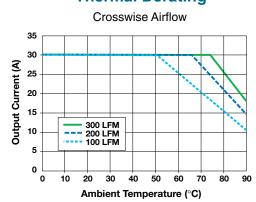


## **Over Voltage Protection**

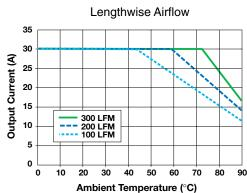


1. V<sub>OUT</sub> 1V/div 0.25 mS/div

## **Thermal Derating**



## **Thermal Derating**



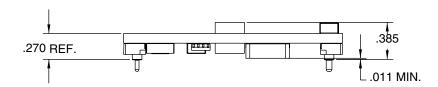
48V Input - 3.3VDC - 30A Output

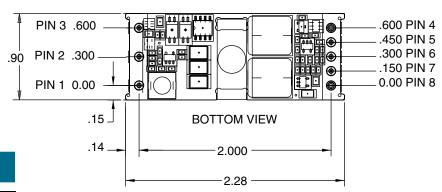


GAQW3V330

#### Mechanical

**GAQW3V330** 





# Pin Configuration – Bottom View

Pin	Function	Pin Dia. (In.)
1	+ Input	0.040
2	On/Off	0.040
3	– Input	0.040
4	– Output	0.060
5	– Sense	0.040
6	Trim	0.040
7	+ Sense	0.040
8	+ Output	0.060

#### Notes:

- 1. Mechanical tolerances x.xxx in. =  $\pm$  0.005 in. x.xx in =  $\pm$  0.01 in.
- 2. Pin material: Brass with tin/lead plating over nickel
- 3. Workmanship: Meets or exceeds IPC-A-610B Class II

### **RoHS Compliance**

Complies with the European Directive 2002/95/EC, calling for the elimination of lead and other hazardous substances from electronic products. These parts are not however compatible with the higher temperatures associated with lead free solder processes and must be soldered using a reflow profile with a peak temperature of no more than 240°C.



©2006 Bel Fuse Inc. Specifications subject to change without notice. 11.06

#### **CORPORATE**

Bel Fuse Inc. 206 Van Vorst Street Jersey City, NJ 07302 Tel 201-432-0463 Fax 201-432-9542 www.belfuse.com

### **FAR EAST**

**Bel Fuse Ltd.**8F / 8 Luk Hop Street
San Po Kong
Kowloon, Hong Kong
Tel 852-2328-5515
Fax 852-2352-3706

www.belfuse.com

#### **EUROPE**

Bel Fuse Europe Ltd. Preston Technology Management Centre Marsh Lane, Suite G7, Preston

Marsh Lane, Suite G7, Preston Lancashire, PR1 8UD, U.K. Tel 44-1772-556601 Fax 44-1772-888366 www.belfuse.com